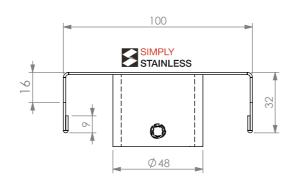
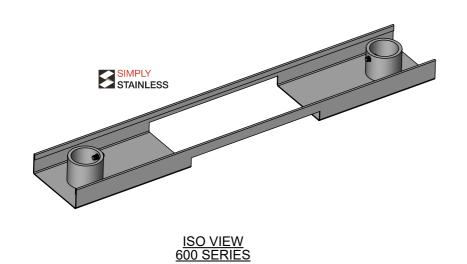


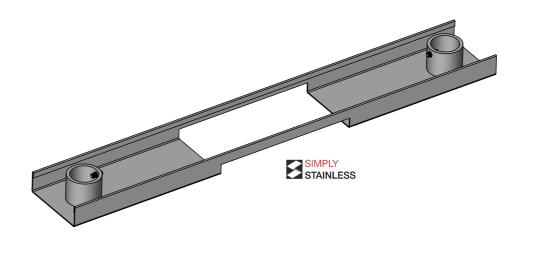
PLAN 600 SERIES



PLAN 700 SERIES

SECTION VIEW





ISO VIEW 700 SERIES



COPYRIGHT © 2023

This drawing is the property of CI GROUP PTY LTD.
Tradings as SIMPLY STAINLESS and It may not be
copied, reproduced or modified in whole or in part without prior written permission of CI GROUP PTY LTD. SIMPLY STAINLESS reserves the right to change specification and design without notice.

LEG ADAPTOR 600 & 700 SERIES

SIZE: A3

SCALE: 1:20

CONSTRUCTION NOTES:

1.CHANNEL MADE FROM 1.2mm STAINLESS STEEL.

2. STAINLESS STEEL SOCKETS TO SUIT 38mm LEG X2.

